



# **GENERATING SET GE 495 SSX**

The images are for reference



POWER RATINGS	
* Stand-By three-phase power (LTP)	500 kVA (400 kW) / 400V / 722A
* PRP three-phase power	450 kVA (360 kW) / 400V / 650A
* COP single-phase power	350 kVA (280 kW) / 400V / 505A
Frequency	50 Hz
Cos φ	0.8

Output powers according to ISO 8528-1

#### **FEATURES**

- Engine with the lowest fuel consumption in its class
- Electronic speed governor
- Alternator with automatic voltage regulation "AVR"
- Four pole circuit breaker
- Bunded base suitable to contain any liquids leakage from engine avoiding environmental pollution
- Oil drain pump
- Fuel pre-filter with water separator
- · Low level water radiator sensor
- · Main battery switch
- Large doors for better and easy maintenance (air, oil, fuel filters replacement)
- 2 lifting eyes
- Control panel with digital control unit available with automatic or manual version
- Suitable for a wide range of uses in general construction
- Complies with regulation 2016/1628/EU FOR STATIONARY USE ONLY











**DEFINITION** 

Valid declared powers up to the followings environmental conditions: temperature 25°C, altitude 100 meters above sea level)

LTP power: stand-by power: Maximum available power for use with variable loads for a yearly number of hours limited at 500 h. No overload is admitted.

**PRP power:** continue power with variable loads. Maximum power for use with variable loads for a yearly illimited nubers of hours.

COP power: continuous power with constant load. Maximum power for use with constant loads for a yearly unlimited numbers of hours.

### ENGINE 1500 RPM

4 STROKE, DIRI	ECT INJECTION, TURBOCHARGED
Model	SCANIA DC13 072A 02-13
* Stand-By net power	432 kW
* PRP net power	397 kW
* COP net power	302 kW
Cylinders / Displacement	6 in linea / 12.7 lit. (12700 cm³)
Bore / Stroke	130 / 160 (mm)
Compression ratio	16.3: 1
BMEP (Brake Mean Effective Pressure : LTP - PRP)	1
Speed governor type	Electronic
FUEL CONSUMPTION	
110 % (Stand-by power)	100 lit./h
100 % to PRP	89 lit./h
75 % to PRP	66 lit./h
50 % to PRP	44.5 lit./h
COOLING SYSTEM	
Total system cap only engine	54 lit 16 lit.
Fan air flow	540 kg/min
LUBRIFICATION SYSTEM	
Total oil system capacity	38 lit.
Oil capacity in sump	30 lit. (min) - 36 lit. (max)
Oil consumption at full load	< 0.35 lit./h

EXHAUST SYSTEM	Л	
Maximum exhaust	gas flow	34 kg/mim.
Max. exhaust gas	temp.	536 °C
Maximum back pr	essure	10 kPa (0.1 bar)
External diameter	exhaust pipe	/
ELECTRICAL SYST	ГЕМ	24 Vdc
Starter motor pow	er	6 kW
Battery charging a	lternator cap.	100 A
Cold start		- 10 °C
With cold start aid		/
AIR FILTER		Dry
Combustion air flo	W	32 kg/min
HEAT REJECTED A	AT FULL LOAD	
To exhaust system	l	309 kW
To water and oil		134 kW
Radiated to room		35 kW
To charge cooler		89 kW

<sup>\*</sup> Output powers according to ISO 3046-1



## **A**LTERNATOR

SYNCHRONOUS, THREE-PHASE,	SELF-EXCITED, SELF-REGULATED, BRUSHLESS
Continuos power	450 kVA
Stand-by power	500 kVA
Three phase voltage	380-415 Vac
Frequency	50 Hz
Cos φ	0.8
Model A.V.R.	Digital MEC-20
Voltage regulation acc.	± 0.5 %
Sustained short circuit current	≥ 300% In
Transient dip (100% load)	< 20 %
Recovery time	< 0.3 sec
Efficiency at 100% load	94 % (400V - Cos φ 0.8)
Insulation	Class H
Connection - Terminals	Star - N°12
Electromagnetic compatibility (R.F.I. suppr.)	EN 55011- ClassB, group 1
Waveform distorsion - THD	< 2 %
Thelephone interference - THF	< 2 %

REACTANCES (410 kVA - 400V)	
Direct axis synchronuos - Xd	310 %
Direct axis transient - X'd	27 %
Subdirect axis transient - X"d	12 %
Quadrature axis synchronuos - Xq	160 %
Quadr. axis subtransient - X"q	14.2 %
Negative sequence - X2	13.1 %
Zero sequence - X0	3 %
TIME CONSTANTS	
Transient - T'd	0.145 sec
Subtransient - T"d	0.014 sec
Open circuit - T'do	1.65 sec
Armature - Ta	0.018 sec
Short-circuit ratio Kcc	0.4
Grado di Protezione IP	IP 23
Cooling air flow	0.83 m³/sec.
Coupling   Bearing	Direct SAE 1 -14 - N°1

## GENERAL SPECIFICATIONS

Fuel tank capacity	580 lt.
Running time (75% to PRP)	8.8 h
Starter battery	24 Vdc [2x12Vdc-180Ah 1100A CCA(EN)]

IP protection degree	IP 44
Acoustic power LwA (pressure LpA)	99 dB(A) (74 dB(A) @ 7m)
Performance class (ISO 8528)	G2



### CONTROL PANEL

- Controller IntiLite AMF25
- Controller supply switch
- Siren
- Emergency stop buttom
- TCM 35 remote control plug
- · Circuit breaker
- PAC (ATS) plug Automatic control panel only
- Battery charger Automatic control panel only
- Earth terminal (PE)

AMF25 CON	TROLLER CHARACTERISTICS
Operating mode	OFF - MAN AUTO - TEST
Display	Graphic back-light LCD display 128x64 pixels
LEDs	Gen-set voltage OK Gen-set failure GCB ON (only for Automatic transfer unit) Mains voltage OK (only for Automatic transfer unit) Mains failure (only for Automatic transfer unit) MCB ON (only for Automatic transfer unit)
Buttons	<ul> <li>START button</li> <li>STOP button</li> <li>FAULT RESET button</li> <li>RESET HORN button</li> <li>MODE selection button</li> <li>Pulsante chiusura/apertura GCB button</li> <li>Pulsante chiusura/apertura MCB button</li> <li>N° 4 buttons for controller programming</li> </ul>
Generator Measures	<ul> <li>Voltage: L1-L2 / L2-L3 / L3-L1 - N-L1/N-L2/N-L3</li> <li>Current: I1 - I2 - I3</li> <li>Powers: kVA - kW - kVAR (totali e per fase)</li> <li>Energy: kVAh - kWh - kVARh</li> <li>Cos φ (medium and per phase)</li> <li>Frequency</li> </ul>
Engine Measures	Water temperature Oil pressure Fuel level Rpm meter Battery voltage Maintance Hours meter Starts number
Generator Protections	Overload Overcurrent Short circuit Over-Udervoltage Over-Uderfrequency Voltage asymmetry Unbalanced current Phase sequence
Engine Protections	Overspeed High water temperature warning Low oil pressure warning Over-Uder battery voltage Battery charge alternator failure Start failure Stop failure Emergency stop Low water level shudown (option)

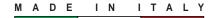


AMF functins (Automatic control panel only)	Measure mains voltage: L1-L2 / L2-L3 / L3-L1 - N-L1/N-L2/N-L3     Measure mains frequency     Three phase detection     Over-Under mains voltage     Over-Under mains frequency     Voltage asymmetry     Phase sequence     Dual mutual stand-by application
Features	<ul> <li>Historical events</li> <li>3 programmable test timers</li> <li>Panel or PC programming</li> <li>3 selectable languages</li> <li>Direct connection to engines with ECU via Can Bus J1939</li> <li>External start and stop</li> <li>Programmable inputs and outputs</li> <li>Alternative configurations (50 / 60Hz)</li> <li>IP 65 protection</li> <li>Operating temperature: -20 ° C - + 70 ° C</li> </ul>
Communication	RTU Modbus (optional board with RS232 & RS485 outputs is needed) TCP/IP Modbus (optional Ethernet board with RJ45 output is needed) SNMP Modbus (optional Ethernet board with RJ45 output is needed) Internet (optional Ethernet board optional is needed) GSM/GPRS (integrated Modem board optional is needed) for Gen-set remote control via SMS or internet GPS / 4G modem (optional) (geographical tracking via WebSupervisor

CONTROL PANEL VERSION WITH OUTPUT SOCKETS	
SOCKETS	1x 125A 400V 3P-N-T IP IP67
Each socket is protect by own	1x 63A 400V 3P-N-T IP67
automatic switch.	1x 32A 400V 3P-N-T IP67
Circuit breaker for 125A and 63A	1x 16A 400V 3P-N-T IP67
sockets.	1x 230V 2P-T IP67
GFI and circuit breaker 30mA for	1x 230V 2P-T Schuko IP54
32A and 16A socket.	







# **WEIGHT - DIMENSIONS AND ACCESSORIES**



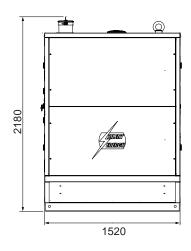
DRY WEIGHT MACHINE:

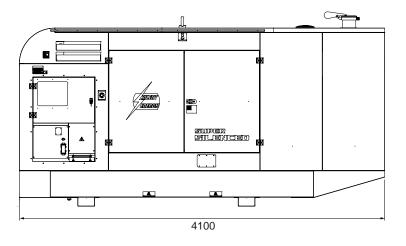
4445 kg

Generating set pictured may include optional accessories.



#### **DIMENSIONS DRAW**







#### OPTIONS ON REQUEST

- Automatic transfer switch unit (ATS) PAC 550-M (A008)
- Remote control TCM35
- Earthing kit



### **VERSIONS ON REQUEST**

- · Version with manual control panel 6 output sockets EC and SCHUKO (see Control board with output sockets section)
- · Manual digital control panel (without sockets)
- · Parallel switch board

### **FACTORY INSTALLATION OPTIONS**

- · Electronic leakage relay
- · Volt adjustable from control panel
- · Radio control
- · Automatic fuel transfer pump
- 3-way valve fuel system with quick connection for external fuel tank supply
- · Engine water heater WH
- Plug-in module with double RS232 and RS485 port
- GSM modem with antenna
- GPS / 4G modem with antenna
- Internet / Ethernet plug-in module with Web Server
- Input / Output extension module (No. 16 tot.)

#### GENERAL INFORMATION

**COMPLIANCE GENERATING SETS WITH EC DIRECTIVES AND STANDARDS** 

2006/42 / EC (Machinery Directive)

2014/35 / UE (Low Voltage Directive)

2014/30 / UE (Electromagnetic Compatibility Directive)

ISO 8528 (Reciprocating internal combustion engine driven alternating current generating sets)



WARRANTY

All devices are covered by the manufacturer's warranty.

Non-contractual document. Specification subject to change without notice.

